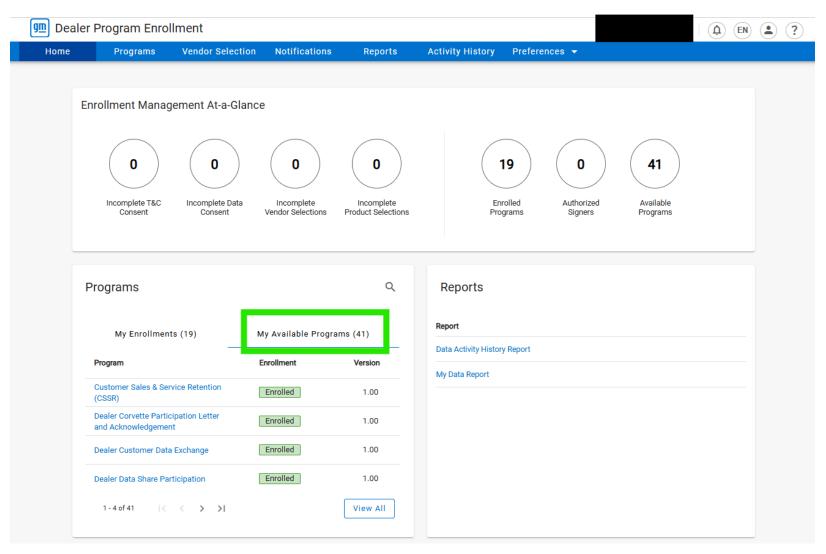
DPE Enrollment How To

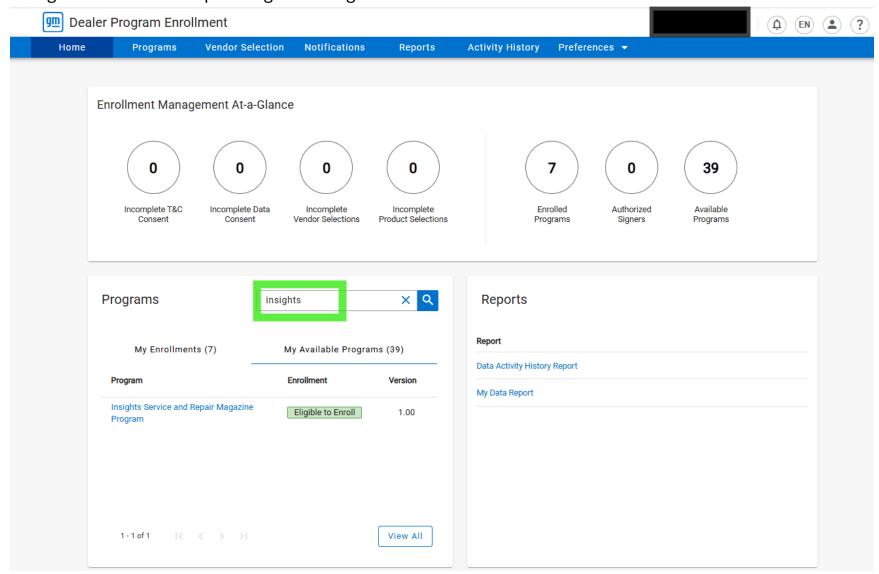
- Login to the DPE site through Global Connect: https://dpe.autopartners.net.
- If you are not currently logged in, you will be asked to enter your username and password.

Welcome to General Motors		
Please enter your User Name and Password and click the LOG IN button to continue to GlobalConnect		
User Name: Password:		
Forgot Password?		
Forgot Password?		
Click on the <u>Forgot Pa</u> users unable to use th	assword link to use the self-serve password reset feature ne "Forgot Password" feature must work directly with thei	. You must know your security questions and answers to use this link. Dealer r Dealership Administrator for all password support.
Please contact your lo	ocal <u>Help Desk</u> for all other GlobalConnect support	
erms of Use	Privacy Statement	© General Motors LLC. All Rights Reserved.

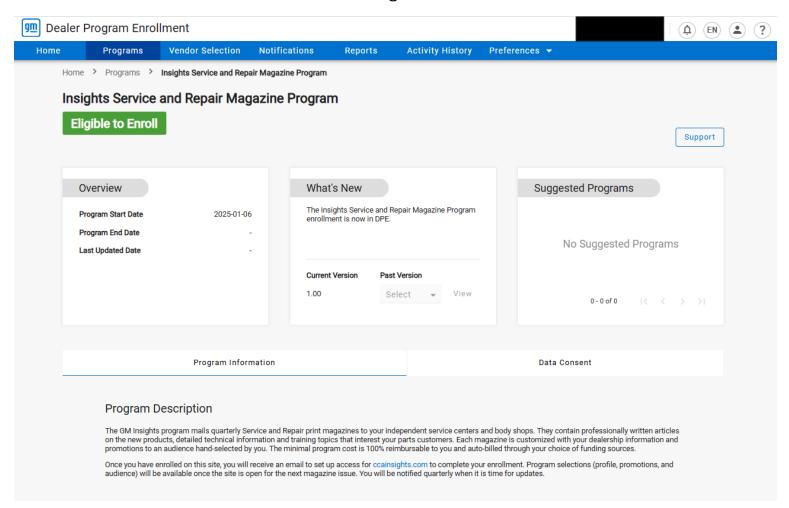
- Once logged in, you will be taken to the Dealer Program Enrollment homepage.
- Click on "My Available Programs"



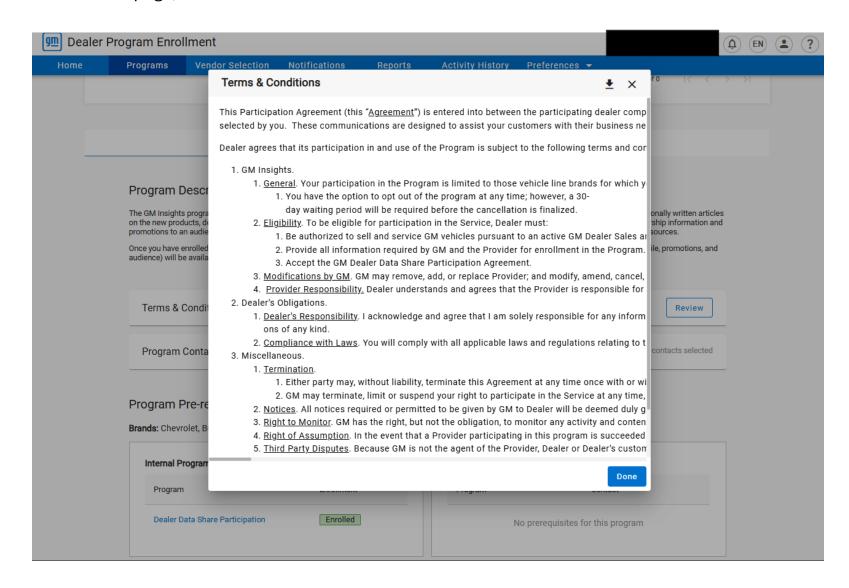
• Once "My Available Programs" is selected, please enter "Insights" in the search bar and select "Insights Service and Repair Magazine Program"



- You will be taken to the program page for Insights Service and Repair Magazine Program
- The dealer will see that their status is "Eligible to Enroll"



Once on the page, scroll down to Terms and Conditions. Review the terms and click "Done".



- Scroll down and click on Begin Enrollment button.
- Follow the prompts and click Agree to complete your enrollment.

